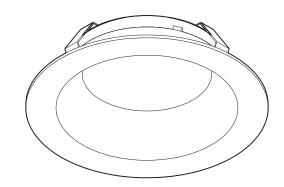
E4 Pro Adjustable Flanged Trims

1.0

Visual Comfort & Co.

ARCHITECTURAL COLLECTION



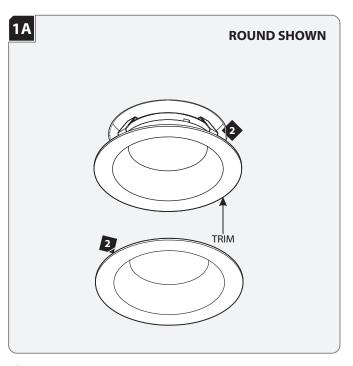
GENERAL PRODUCT INFORMATION:

This product is suitable for indoor locations.



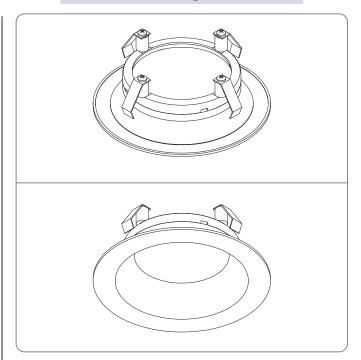


Install the Trim



- Align the trim with the inner edge of the collar.
- 2 Push the trim up until it snaps flush to the ceiling.

Thick Ceiling Module



SAVE THESE INSTRUCTIONS